

**Biophilic Design** Improving Health & Well-Being in the Built Environment





**BIOPHILIC DESIGN** 

Why do certain places make us feel good?






**BIOPHILIC DESIGN** 

Anthropologists tell us we are hardwired to respond to nature.



**BIOPHILIC DESIGN** 

People viscerally respond to the same relationships in architecture because they make us feel good.






**BIOPHILIC DESIGN** 

"Biophilia...

is the innately emotional affiliation of human beings to other living organisms....

Life around us exceeds in complexity and beauty anything else humanity is ever likely to encounter."

**Edward O. Wilson** The Biophilia Hypothesis

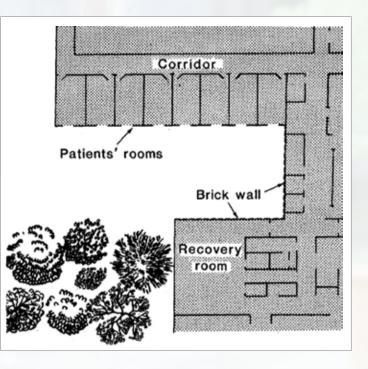



**BIOPHILIC DESIGN** 

#### **GREEN HELPS PEOPLE HEAL** ULRICH STUDY, 1984

#### A view to nature equals...

- Shorter hospital stays
- Fewer negative comments
- Fewer strong analgesics



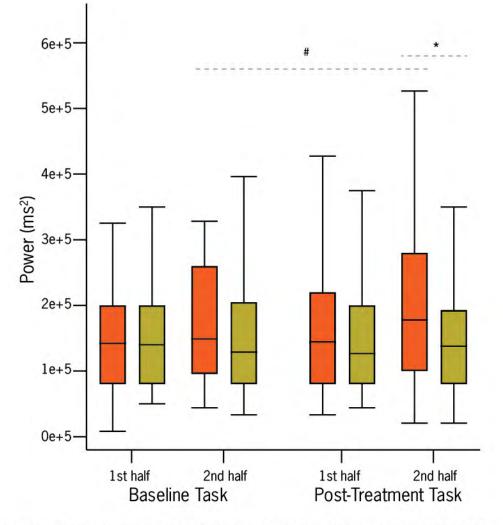




#### MICRO-BREAKS & ATTENTION RESTORATION LEE, WILLIAMS, SARGENT ET AL., 2015







**Figure**. Boxplot of the median and variance of moment-to-moment response variability (reported as power). Participants viewed a concrete (orange boxes) or green (green boxes) roof. Data shown for the 1st and 2nd half baseline task, and the 1st and 2nds half post-treatment task indicates a significant difference between participants viewing a concrete and green roof. Source: Lee et al. 40-second green roof views sustain attention: The rolde of micro-breaks in attention restoration. *Journal of Environmental Psychology* 42(2015):182–189.

THE SCIENCE OF BIOPHILIA

Translational research for design application

#### CONSTRUCTS OF BIOPHILIC DESIGN

**Nature in the Space** Plants, water, and animals in the built environment





**Natural Analogues** Objects, materials, and patterns that evoke nature







**BIOPHILIC DESIGN** 

#### **14 PATTERNS OF BIOPHILIC DESIGN**

#### **Nature In The Space**


- 1. Visual Connection with Nature
- 2. Non-Visual Connection with Nature
- 3. Non-Rhythmic Sensory Stimuli
- 4. Thermal & Airflow Variability
- 5. Presence of Water
- 6. Dynamic & Diffuse Light
- 7. Connection With Natural Systems

#### **Natural Analogues**

- 8. Biomorphic Forms & Patterns
- 9. Material Connection with Nature
- 10. Complexity & Order

#### **Nature Of The Space**

Prospect
Refuge
Mystery
Risk




**BIOPHILIC DESIGN** 

#### **BIOPHILIC DESIGN PATTERNS & BIOLOGICAL RESPONSES**

14 PATTERNS		STRESS REDUCTION	COGNITIVE PERFORMANCE	EMOTION, MOOD & PREFERENCE
NATURE IN THE SPACE	Visual Connection w/ Nature	Lowered blood pressure and heart rate	Improved mental engagement/ attentiveness	Positively impacted attitude and overall happiness
	Non-Visual Connection w/ Nature	Reduced systolic blood pressure and stress hormones	Positively impacted cognitive performance	Perceived improvements in mental health and tranquility
	Non-Rhythmic Sensory Stimuli	Positively impacted heart rate, systolic blood pressure and sympathetic nervous system activity	Observed and quantified behavioral measures of attention and exploration	
	Thermal & Airflow Variability	Positively impacted comfort, well-being and productivity	Positively impacted concentration	Improved perception of temporal and spatial pleasure (alliesthesia)
	Presence of Water	Reduced stress, increased feelings of tranquility, lower heart rate and blood pressure	Improved concentration and memory restoration; Enhanced perception and psychological responsiveness	Observed preferences and positive emotional responses
	Dynamic & Diffuse Light	Positively impacted circadian system functioning; Increased visual comfort		
	Connection w/ Natural Systems			Enhanced positive health responses; Shifted perception of environment
ES	Biomorphic Forms & Patterns			Observed view preference
N. ANALOGUES	Material Connection w/ Nature		Decreased diastolic blood pressure; Improved creative performance	Improved comfort
	Complexity & Order	Positively impacted perceptual and physiological stress responses		Observed view preference
SPACE	Prospect	Reduced stress	Reduced boredom, irritation, fatigue	Improved comfort and perceived safety
F THE	Refuge		Improved concentration, attention and perception of safety	
NATURE 0	Mystery			Induced strong pleasure response
	Risk/Peril			Resulted in strong dopamine or pleasure responses

#### CONNECTION WITH NATURAL SYSTEMS

- Evokes a relationship with the greater whole
- Makes one aware of seasonality and the cycles of life





**BIOPHILIC DESIGN** 

Nature in the Space

#### **BIOMORPHIC FORMS** & PATTERNS

- While not living things, our brain associates them as symbolic representations of life
- Certain proportions and sequences appear in nature and in sacred architecture
- Examples: Fibonacci sequence, Golden mean, Golden angle






**BIOPHILIC DESIGN** 

Natural Analogues

#### MATERIAL CONNECTION WITH NATURE

 Use of natural materials in a space can lead to stress reduction







**BIOPHILIC DESIGN** 

Natural Analogues

### PROSPECT

- An unimpeded view through space reduces fear and stress
- The experience is strengthened by having water, shade trees, and other preferred elements in the view








**BIOPHILIC DESIGN** 

## REFUGE

- Provides retreat and restoration that leads to reduced stress, lower blood pressure, and a slower heart rate
- Usually achieved by a protected back and lowered canopy overhead






**BIOPHILIC DESIGN** 

## **MYSTERY**

- Peaks curiosity
- Compells one to further explore a space







**BIOPHILIC DESIGN** 

## **RISK / PERIL**

.

- Implied danger
- Identifiable safety








**BIOPHILIC DESIGN** 

#### KICKSTARTER HEADQUARTERS OLE SONDRESEN ARCHITECT





SONDRESEN ARCHITECT © Ole Sondresen Arc

**BIOPHILIC DESIGN** 

Patterns in Combination

## **DIY BIOPHILIC DESIGN**

**Guerrilla Gardening** 



GUERRILLA GARDEN BOOMBOX © MARK HOLLSWORTH



**#ONENYC** 

**DIY Biophilc Design** 



**BIOPHILIC DESIGN** 

DIY Biophiic Design

## **DIY BIOPHILIC DESIGN**

Parklets / ParkingDay





**#ONENYC** 

DIY Biophilic Design







THIS PARK IS HOSTED FOR THE PUBLIC BY: **Park(ing) Day Poster** © Park(ing) Day

Rec. PARCing Day is an open-source experiment in spatial remaining created by independently opended groups annual the globe. Colgiand RecCapying Day is an open-source angle in Saw Francisco by Tabler An 8. Design: "PARCing Day "is a regularismed annicement, or Related Craug, Nex. Capyinght 52:005:3010 by Relate Oncourse Nex. All relations and second and second and and Craug, Nex. Capyinght 52:005:3010 by Relate Oncourse Nex. All relations and second and second and and Craug, Nex. Capyinght 52:005:3010 by Relate Oncourse Nex. All relations and second a

















**BIOPHILIC DESIGN** 

DIY Biophilic Design








#### ASID ONLINE BIOPHILIC DESIGN COURSE


#### "Biophilic Design: Improving Health and Well-Being in the Built Environment"

# Take it today at http://academy.asid.org/



#### Biophilic Design: Improving Health and Well-Being in the Built Environment

#### MENU



- [P2] Non-Visual Connection with Nature
- [P3] Non-Rhythmic Sensory Stimuli
- [P4] Thermal & Airflow Variability
- [P5] Presence of Water
- (P6) Dynamic & Diffuse Light
- IP7I Connection with Natural Systems
- [P8] Biomorphic Forms & Patterns
- IP91 Material Connection wi Nature

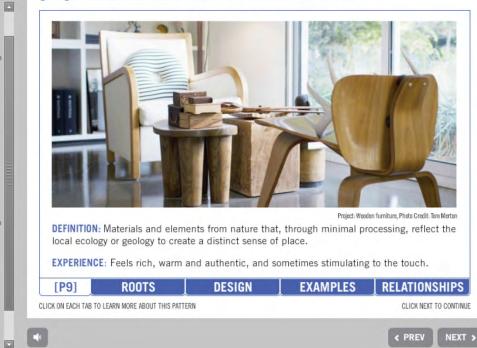
[P9] Material Connection with Nature [P9] Practice Scenario

- [P10] Complexity & Order
- [P11] Prospect
- [P12] Refuge
- [P13] Mystery
- (P14) Risk/Peri

Case Studies

Design Guidelines





#### **#ONENYC**

"In ten years, New York City will celebrate its 400th anniversary. #OneNYC envisions our city in its 5th century and sets goals to ensure that all New Yorkers can thrive in a city that is dynamic, livable, and safe."

-Mayor Bil de Blasio





**#ONENYC** 

Enhance the City's curbside recycling program by offering single stream recycling by 2020.



**#ONENYC** 

Expand the New York City Organics program to serve all New Yorkers by the end of 2018.





**#ONENYC** 

Reduce the use of plastic bags and other non-compostable waste.



**#ONENYC** 


Give every New Yorker the opportunity to recycle and reduce waste, including NYCHA housing.





**#ONENYC** 

Make all schools "Zero Waste Schools."






**#ONENYC** 

Expand opportunities to reuse and recycle textiles and electronic waste. reen alliance ROADWAY MANDAOAB

**#ONENYC** 

Develop an equitable blueprint for a Save-As-You-Throw program to reduce waste.




NYC STREET COLLECTION © NY Times

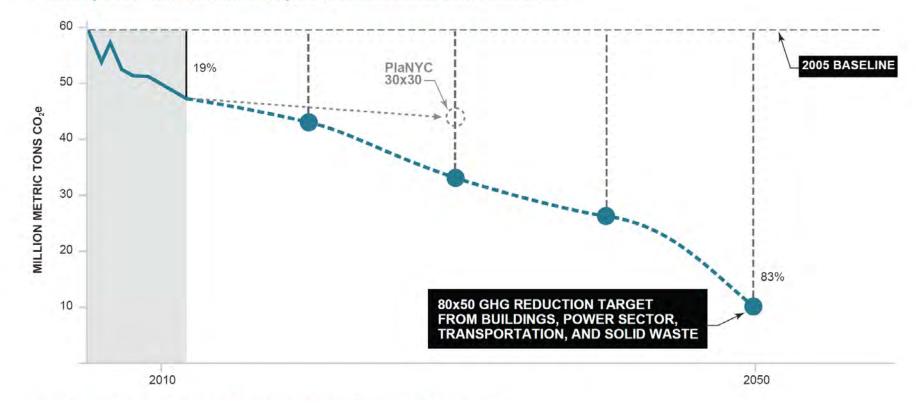


**#ONENYC** 

Reduce commercial waste disposal by 90 percent by 2030.



**#ONENYC** 



#### Pathways for Reductions in Citywide Greenhouse Gas Emissions

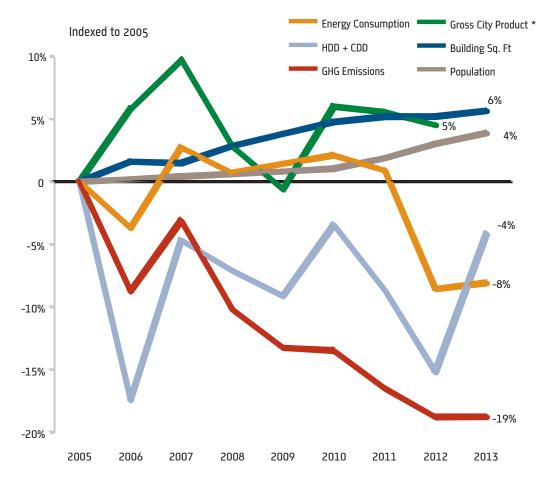
SOURCE: NEW YORK CITY MAYOR'S OFFICE OF LONT-TERM PLANNING AND SUSTAINABILITY

80X50

#### Fig. 1: Energy, GHG Emissions and Economic Indicators

## **5-YEARS AFTER PLANYC**

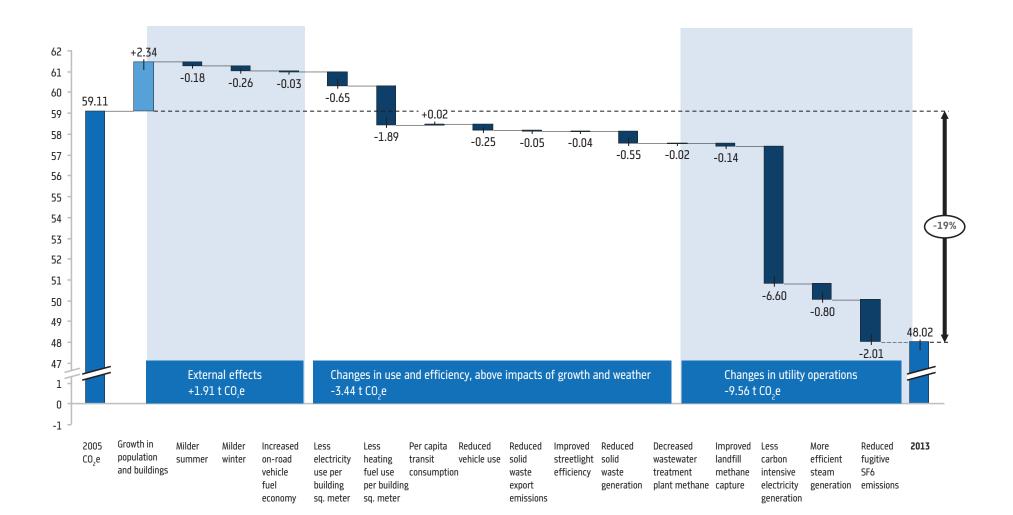
- Growth in Population and in SQFT per person
- Energy Consumption pretty closely mirrors HDD+CDD until 2012-2013
- Reductions in GHG per KwH



Source: GCP - NYC Office of Management & Budget

SOURCE: MAYOR'S OFFICE OF SUSTAINABILITY; GCP - NYC OFFICE OF MANAGEMENT AND BUDGET

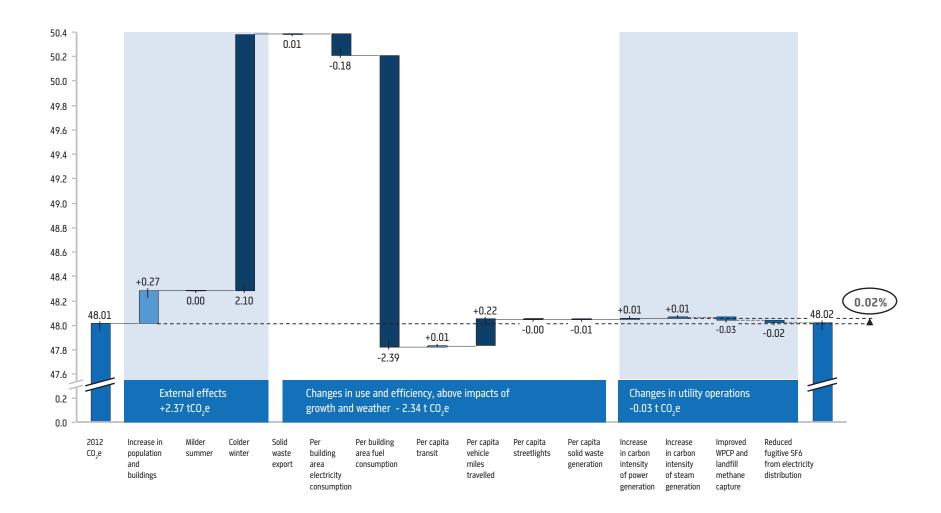




SOURCE: MAYOR'S OFFICE OF SUSTAINABILITY; 2014 GHG INVENTORY



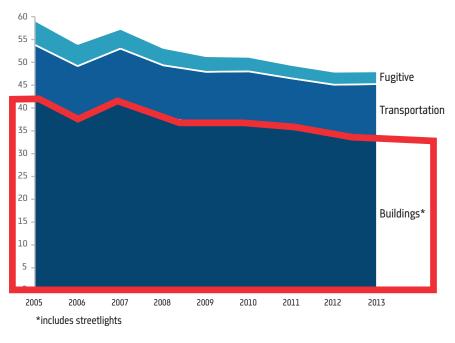
80X50



SOURCE: MAYOR'S OFFICE OF SUSTAINABILITY; 2014 GHG INVENTORY

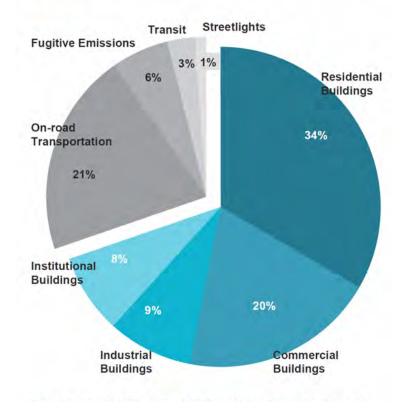


#### Fig. 8: 2005 to 2013 Citywide Annual GHG Emissions by Sector GHG Emissions (Million tCO\_e)



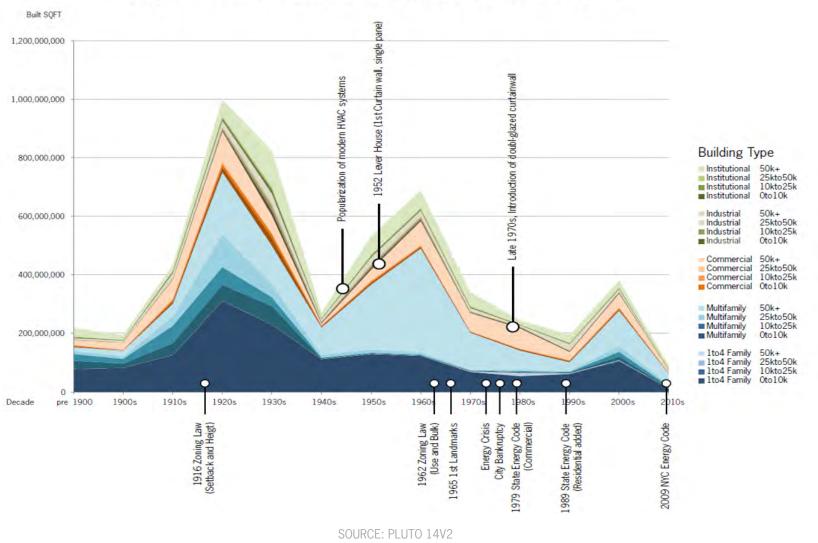
Source: NYC Mayor's Office

## New York City 2013 Greenhouse Gas Emissions by Sector



SOURCE: MAYOR'S OFFICE OF SUSTAINABILITY; 2014 GHG INVENTORY AND ONE CITY BUILT TO LAST

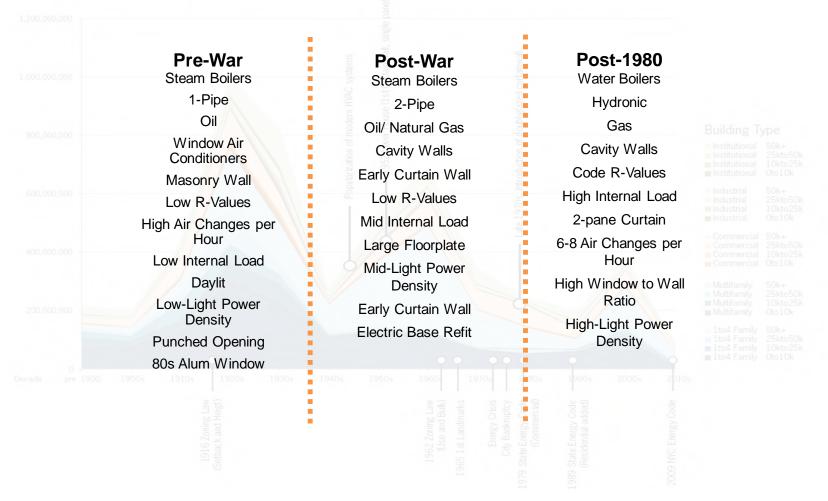
80X50



#### Age of NYC Built Area By Type/Size (SQFT)



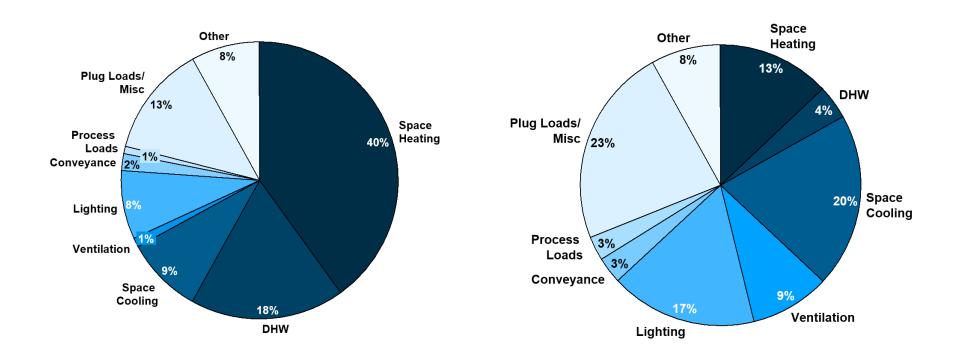
#### Age of NYC Built Area By Type/Size (SQFT)



SOURCE: TERRAPIN BRIGHT GREEN

80X50

Multifamily Buildings (Over 50,000 Square Feet) Commercial Buildings (Over 50,000 Square Feet)



SOURCE: ONE CITY, BUILT TO LAST



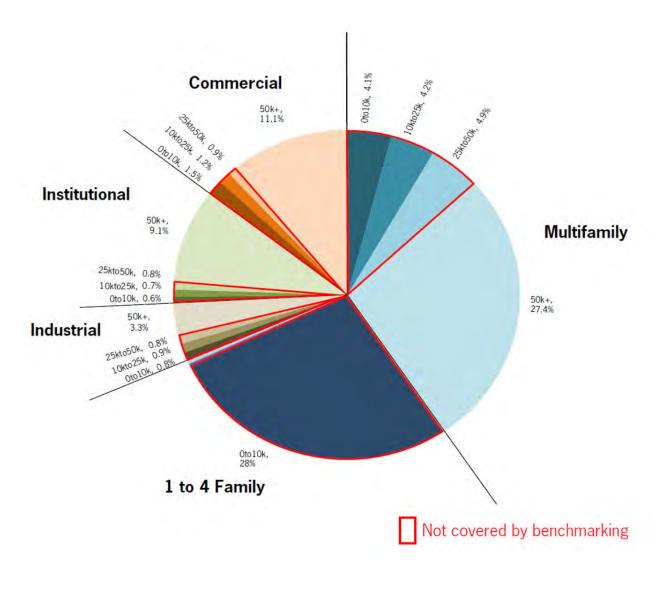
80X50

#### **NEWLY AVAILABLE DATA SOURCES** NYC'S BENCHMARKING LAWS

New York City instituted benchmarking laws (LL84 and LL87) in 2010 with the Greater Greener Buildings Plan. These laws have resulted in a phenominal new dataset:

- City Buildings and Buildings over 50,000 sqft only are benchmarked every year
- Retrocommissioning and audits every 10-years (cost carried by building owner)

Over 10,000 benchmark data points. 1,500 comprehensive audits!



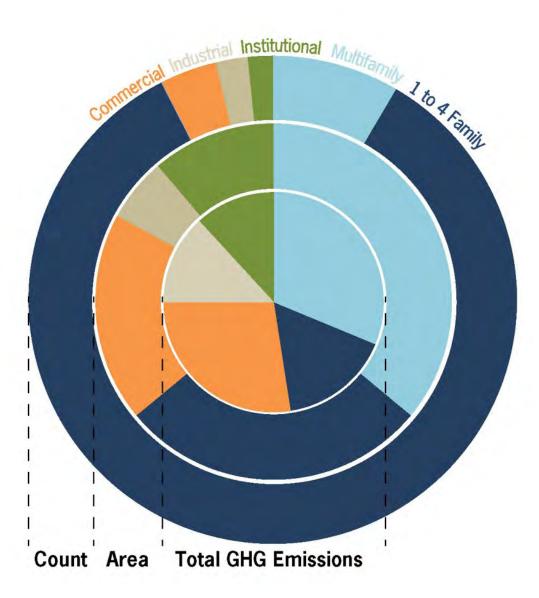
SOURCE: PLUTO 14V2



#### **NEWLY AVAILABLE DATA SOURCES** NYC'S BENCHMARKING LAWS

Most of GHG emissions covered by 15,000 buildings covered by LL84. But, small buildings, which, by count, is

# 85% of the buildings, aren't covered.



SOURCE: PLUTO14V2 AND MOS GHG INVENTORY

New York's GHG Mitigation Action Plan



80X50

Lead by example. The City will pave the way by implementing innovative technologies and strategies in City-owned buildings that will set the example for achieving deep carbon reductions. This also means working with the federal government on new strategies to reduce energy use in public housing and mobilizing business leaders and communities in our effort to tackle climate change.

2 Empower New Yorkers to take action. The City will create programs and policies to reduce the risks and complexities of retrofitting buildings and empower New Yorkers to act. This includes providing educational resources and expanding financial resources to help cover the costs of projects. The City can also research local applicability of emerging technologies and help bring them to market, particularly where they promote deep energy retrofit projects.

#### 3 Hold New York City's buildings to the highest energy performance

standards. The City will ensure our buildings meet the highest standards. This includes improving compliance with existing laws, raising standards for energy performance on new construction and renovations, and promoting resiliency improvements during efficiency upgrades.

#### 4 Ensure benefits are shared by New Yorkers in every neighborhood.

The City will promote energy efficiency and renewable energy across more communities and building sectors, including affordable housing and small and mid-sized buildings. The City will also create new programs so local workers benefit from the job growth and economic activity that result from efficiency investments.

#### 5 Use data, analysis, and stakeholder feedback to drive the approach.

As initiatives are implemented, the City will take a data-driven approach based on energy use information, real estate market data, engineering analysis, and other sources. We will collaborate with stakeholders along the way, particularly when shaping the approach for specific building sectors and communities. We will hold ourselves accountable by closely tracking and reporting our progress to the public.

#### SOURCE: PAGE FROM ONE CITY, BUILT TO LAST



80X50